

The content of this document is subject to revision without notice due to continued progress in methodology, design and manufacturing. Ericsson-LG shall have no liability for any error or damage of any kind resulting from the use of this document

© Ericsson-LG Co., Ltd. 2013 Ver. 1.0

Ericsson-LG Co., Ltd. 508, Nonhyeon-ro, Gangnam-gu, Seoul, Korea Telephone +82 2 3777 1114 Fax +82 2 2005 2323 www.ericssonlg.com



Hybrid Communications Platform for SMB

iPECS eMG80



Experience a rich featured and cost effective communications solution in a trendy design

IP/TDM Hybrid communication platform, iPECS eMG80

iPECS eMG80 adopts VoIP technologies running in optimized IP/TDM hybrid switching platform. The ability to communicate seamlessly over IP networks delivers advantages over existing hybrid technologies permitting SMBs to access efficiency and productive applications with iPECS eMG80 in a simple and cost effective manner.





Seamless expendability for SMBs

With iPECS eMG80, you can start small with 8~12 users and grow seamlessly to more than 100 ports. Employing a multi-cabinet (KSU) architecture that allows four KSU and one expansion KSU to configure a dynamic system. iPECS eMG80 delivers cost effective communications to small and growing businesses and affordable expandability to medium size businesses.

Cost effective and expandable VoIP Technology

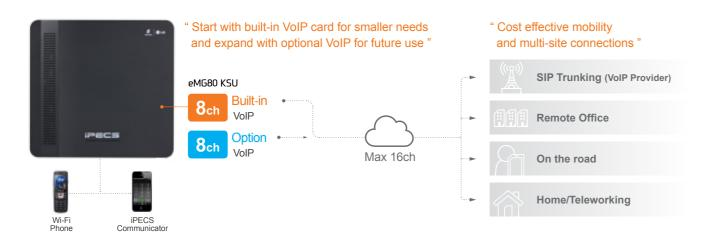
iPECS eMG80 platform includes advanced VoIP technology supporting low cost SIP trunking, on and off-premise mobility, remote connectivity and multi-site networking with minimal cost to overcome geographical boundaries.

Simple installation and maintenance


The iPECS eMG80 adopts advanced HTML5 based Web admin, which is an intuitive simple solution to system configuration and maintenance. The Web Manager Install Wizard presents the basic installation in a series of simple steps for an easy basic installation in English or other local language.

Rich features and applications

The rich feature set spans all the basic features and functions of a modern communications platform such as Transfer, Caller ID, MOH, etc. and delivers advanced functions including an integrated multi-level Auto Attendant and Voice Mail with both mobile and E-mail notification.



Rich Feature Set



Integrated Auto Attendant /Voice Mail

The integrated AA/VM application is provided through the Voice Store and Forward (VSF) Gateway incorporated in the KSU main board and includes an application processor, four (4) access channels and 1 hour of storage. Further the MEMU option expands the storage to 16 hours of voice and VVMU option provides and additional 4 channels and 16 hours of storage.

IP-Attendant

The IP-Attendant is a Windows based PC application that provides a visualization of the Attendant functionality to simplify Attendant control of features and functions including displays of call, user and system status. The IP-Attendant provides the PC mic and speaker for audio so that a separate desktop phone is not required.

Centralized Attendant

When you place an Attendant call (dial "0") from a station in any networked system, the call may be routed to a Centralized Attendant. The local System Attendant activates Attendant DND, which routes local Attendant calls to the Central Attendant.



E-mail Notification

When the system stores a new voice message, it will check the notification settings for your mailbox. If E-mail notification is configured, the system will send you an E-mail notification. If configured, the voice message is attached as an *.wav file.

Centralized Voice Mail

An external Voice Mail may be attached to a system in a network to provide centralized Voice Mail services to the stations of all systems in the network.

Personal Groups

A Personal Group consisting of your master station and group member stations (maximum 32 including your master station) can be configured by the system Administrator. When your master station receives a call, all members also receive the call and when placing a call using the master station number, access and dialing restrictions can be used. Each member can still receive calls to their individual stations.

Mobile Extension

Your mobile phone may be registered to a station allowing the mobile phone to place and receive calls through the system. DID calls are sent to your iPECS IP or LDP Phone and your registered mobile phone simultaneously. If the mobile phone is paired with a Hunt group station, Hunt group calls routed to the station can also ring to your mobile phone. From your mobile phone you may access the facilities of the iPECS to place internal and external calls as well as activate and access features. To access system facilities and resources, you call your DID number from your mobile. When the call is received, the system matches the Calling Line ID (CLI) to the mobile phone and provides you with system dial tone.



Automatic Call Distribution (ACD)

iPECS ACD provides flexible incoming call routing, real-time agent monitoring and supervision, and call record statistics as well as ACD event messages for management reporting. The caller may receive announcements then route to an available agent. When no agent is available, calls queue to the group awaiting a free agent. Should the calls overflow based on the number of queued calls or queued duration, the calls can be routed to an alternate destination.

Web Call Back

The Station User Web portal offers a Web Call Back feature. In the portal, you may be permitted to request the system to establish a telephone call between two telephone numbers. The call is subject to the dialing restrictions of the station number associated with the portal access. A SMDR record is generated with the station number that accessed the portal identified.



Green Power Save

The system can disable the power to LDP Phones and SLTs (Single Line Telephone) connected to the system at pre-determined times such as at night or during holidays when no one will be using the phones. In addition to the automatic control, power to the phones can be manually controlled from the Web Admin.

2 3

Applications

Every business has different communications needs and meeting these needs is critical for your business communications solution. Ericsson-LG iPECS eMG80 offers various applications and mobile clients for you to fulfill different needs and requirements in your business.

iPECS UCS

A powerful multimedia collaboration and productivity enhancing tool

- Real-time presence information displaying user status at a glance
- · Selecting the best communications method based on the user presence information; via voice, E-mail, Instant Messaging or video
- Mobile UC enabled
- Multi-party video conferencing among up to 6 users
- 1:1 video call on mobile phone

iPECS Communicator

A SIP based softphone for users who need to keep seamless communications with a single number

- Phone book / call log / paging
- 3way conference call
- · SMS/broadcast message sending and receiving
- · One-touch blind/consult transfer

iPECS Attendant

An IP Attendant solution which includes a soft phone function and hotel features

- Operating without an external phone
- Call recording / Call statistics / Call history
- · Check in/out, wake up call, room status, room cut off

iPECS IPCR

A call recording and monitoring solution tightly integrated with iPECS call platforms and contact centers

- Centralized or distributed call recording
- Encryption enabled call recording
- · Multi party conference call recording up to 13 party access



iPECS UCS Client (PC & Mobile)



iPECS Communicator on Android or iOS



iPECS Attendant (PC)



Terminals

The iPECS eMG80 supports an extensive range of terminals such as digital and IP phones, SIP phones, DECT, Mobile Client, and IP Conference Phone. These terminals are designed for business users who require a range of feature-rich telephony devices to match your constantly changing business needs. The iPECS eMG80 gives you access to a large portfolio of terminals and clients to suit your unique business telephony needs.

■ IP Phones



LIP-9070

- 7" TFT color display with Capac-
- WVGA resolution Android OS
- Android OS
 Gigabit support
 Media play, picture viewer
 1.3M pixel CMOS camera (1280 x 1024)
 Built-in software application
- Memory: Main 512MB DDR2 /
- 4GB Storage Video calls with iPECS video
- video calls with IPECS video clients (UCS, LIP-8050V, Phontage
 Soft flexible buttons: 48 for SIP / 30 for iPECS protocol

LIP-8050E LIP-8040E

- Informative large 9 Line backlit LCI 5 Programmable feature keys · User programmable 10 feature USB interface (USB 2.0) kevs with LCD labeling LLDP-MED / 802.1x / EAP-MD5 BLF information with triple color LED
 - color LED

 More informative display with feature icons

 LLDP-MED / 802.1x security LLDP-MED / 802,1x security
 - supportOpen VPN support Gigabit support



Gigabit support

LIP-8024E

• 4 Line backlit LCD

BLF information with triple

LIP-8048DSS

- 48 w/ triple color LED

 Underlay : Paper

 Power supply :

 Via external up to 4



LIP-8012LSS



LIP-8012E

• 3 Line backlit LCD

Open VPN support

DSS keys:
 40 w/ triple color LED
 Underlay: LCD
 Power supply:
 Via external or PoE up to 9



LIP-8008E

- 4 Line LCD · User programmable 8 feature
- BLF information with triple · BLF information with triple
- *BLF information with triple color LED
 Gigabit support
 High quality voice codecs
 Enhanced quality conference call
 LLDP-MED / 802.1x security
 - LLDP-MED / 802.1x security

LIP-9070 DSS48

DSS keys:
 48 w/ triple color LED
 Underlay: Paper
 Power supply:
 Via external & up to 2



LIP-8002E/AE

- 2 Line LCD, Grey scale graphic User programmable 4 feature
- II DP-MED LIP-8002E (PoE support) / LIP-8002AE (non PoE with adapter)



E-BTMU (Bluetooth Donale)

- Bluetooth v2.1 + EDR
 Support smart phone and headset

■ DECT Phones

■ Digital Phones



LDP-7004D

- 1 Line LCD 2 Flexible buttons
- 5 flxed buttons OHD(On-hook Dialing)

LDP-9008D

• 2 Line LCD • 7 Flexible buttons

Flexible buttons
 Regrammable buttons
 Wall mountable
 Enhanced high quality conference calling
 Flexible deskiblop configuration

options via tilting handset

LIP-8012DSS

DSS keys:
 12 w/ triple color LED
 Underlay: Paper
 Power supply:

- 2 Flexible buttons 5 Fixed buttons
- · OHD(On-hook Dialing)

LDP-9030D

optional DSS

· 3 Line LCD with high visibility



LDP-7004N



LDP-7008D

- 2 Line LCD 8 Flexible buttons
- 5 flxed buttons Speaker phone



LDP-7016D

- 3 Line LCD 16 Flexible buttons • 7 flxed buttons
 - Navigation button
 Additional device
 SLT / FAX
 Speaker phone

3 Soft buttons



48 Programmable buttons



LDP-9048DSS

atible with LDP-9030D



LDP-7024D

- 9 Line LCD
- 3 Line LCD 24 Flexible buttons • 7 flxed buttons 7 flxed buttons • 3 Soft buttons 3 Soft buttons
- Additional device port SLT / FAX
 Call recording

· Speaker phone

· Optional Bluetoot



SLT / FAX

• Call recording

 Speaker phone Wall mountable

Optional Bluetoo

GDC-500H

- · Protocol : Standard GAP ·
- Encsson-LG Propnetary
 Buttons: Easy access via 2 soft
 keys, 5 way navigation
 Languages: 7 languages
 (English, Italian, Spanish,
 Swedish, Russian, Turkey,
- German) (V2.1, headset profile) Speakerphone : Yes

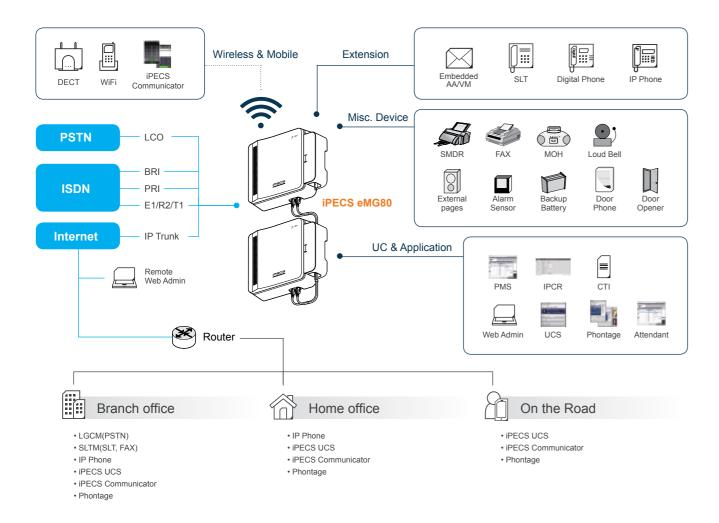


GDC-450H

- · Protocol : Standard GAP + Buttons: Easy access via 2 soft keys, 5 way navigation
 Languages: 5 languages
 (English, Italian, Spanish, Swedish, Russian)
- Bluetooth : No
- Cable Length: 600m
 Recommended Talk/stand-by



Platform for Communications _____



Port Configuration

KSUA / KSUI / KSUAD / KSUID+EKSU

		KSU	EKSU	Max
Trunks	Max Ports	36/62/36/62	12	48/74/48/74
	Analog/BRI* trunk	12	12	24
	PRI/T1	-/30/-/30	-	-/30/-/30
	IP trunk(SIP/H.323)	16	-	16
	Remote Gateway	8	-	8
	Max Ports	104**/104/108***/108	32	136/136/140/140
	SLT	31/31/28/28	32	63/63/60/60
Extensions	Digital	24	24	48
Extensions	Hybrid(SLT or Digital)	23/23/16/16	24	47/47/40/40
	IP	32	-	32
	DECT	48	-	48
VM channel	without VVMU	4	-	4
	with VVMU	8	-	8
VoIP channel	without VVMU	8	-	8
	with VVMU	16	-	16

^{*} BRI : In KSUI and KSUID

Product Components _____

Item	Board	Description		
KSU		Key Service Unit, eMG80 cabinet, KSU and EKSU		
KSUA	MBUA	4 CO, 1 DKT and 7 Hybrid Interfaces Voice Mail (2-channel/1-Hour default, 8-channel/31-hours max.) VoIP (2-channels default, 16-channel max.)		
KSUAD	MBUAD	4 CO, 8 DKT and 4 SLT Interfaces Voice Mail (2-channel/1-Hour default, 8-channel/31-hours max.) VoIP (2-channels default, 16-channel max.)		
KSUI	MBUI	1 DKT and 7 Hybrid Interfaces Voice Mail (2-channel/1-Hour default, 8-channel/31-hours max.) VoIP (2-channels default, 16-channel max.)		
KSUID	MBUID	8 DKT and 4 SLT Interfaces Voice Mail (2-channel/1-Hour default, 8-channel/31-hours max.) VoIP (2-channels default, 16-channel max.)		
EKSU	EXBU	4 CO and 8 Hybrid		
PSU	-	Power Supply Unit, pre-installed in each cabinet		
	eMG80-CH204	2 CO Line and 4 Hybrid Interface Board		
	eMG80-CH408	4 CO Line and 8 Hybrid Interface Board		
	eMG80-CS416	4 CO Line and 16 SLT Interface Board		
	eMG80-BH104	1 BRI (2B+D) and 4 Hybrid Interface Board		
Interface Boards	eMG80-BH208	2 BRI (2B+D) and 8 Hybrid Interface Board		
iliteriace boards	eMG80-HYB8	8 Hybrid Interface Board		
	eMG80-SLB16	16 SLT Interface Board		
	eMG80-PRIU	1 PRI/E1R2 or T1 (30 or 24 channels) Interface Unit		
	eMG80-BRUI2	2 BRI (2B+D) Interface Unit		
	eMG80-WTIB4	4 Wireless Terminal Interface Board (24 channels)		
Function Boards	eMG80-VVMU	8 VoIP, 4 VM Channel, 1 hour default plus 15 hours VM storage – licenses required for VoIP, VM channel and VM storage		
	eMG80-MEMU	Memory Expansion Module Unit for VM (15 hours)		
	eMG80-MODU	Modem Unit		
	MG-CMU4	4 Call Metering Unit,, 4 channel daughter board for MBU, EMBU and analog CO Line Interface boards		
eMG80-RMB		19" Rack Mounting Bracket (Option)		

Specifications _____

AC Voltage Input 100~240 +/- 10% Volt AC @ 47-63 Hz AC Power consumption 90 Watts AC Input Fuse 2A @250 Volt AC DC Output Voltage +5, -5, +27, +30 Volt DC Input Voltage +24 Volt DC (+12 VDC x 2 each KSU) Battery Fuse 5.0A @250 Volts AC, 5AG Charging Current Max. 200 mA Battery Load Current Max. 200 mA Temperature 0 (o C) - 40 (o C) Humidity 0 -80% (non-condensing) KSU 307 mm(W) x 294 mm(H) x126.6 mm(D) Expansion KSU 2.03 Kg Weight Expansion KSU 1.99 Kg	Item	Description	Specification
PSU AC Input Fuse 2A @250 Volt AC DC Output Voltage +5, -5, +27, +30 Volt DC Input Voltage +24 Volt DC (+12 VDC x 2 each KSU) External Backup Battery Battery Fuse 5.0A @250 Volts AC, 5AG Charging Current Max. 200 mA Battery Load Current Max. 200 mA Temperature 0 (o C) - 40 (o C) Humidity 0 - 80% (non-condensing) KSU 307 mm(W) x 294 mm(H) x126.6 mm(D) Expansion KSU 307 mm(W) x 294 mm(H) x126.6 mm(D) KSU 2.03 Kg		AC Voltage Input	100~240 +/- 10% Volt AC @ 47-63 Hz
AC Input Fuse 2A @250 Volt AC DC Output Voltage +5, -5, +27, +30 Volt DC Input Voltage +24 Volt DC (+12 VDC x 2 each KSU) External Backup Battery Battery Fuse 5.0A @250 Volts AC, 5AG Charging Current Max. 200 mA Battery Load Current Max. 200 mA Temperature 0 (o C) - 40 (o C) Humidity 0 - 80% (non-condensing) KSU 307 mm(W) x 294 mm(H) x126.6 mm(D) Expansion KSU 307 mm(W) x 294 mm(H) x126.6 mm(D) KSU 2.03 Kg	DOLL	AC Power consumption	90 Watts
Input Voltage	F30	AC Input Fuse	2A @250 Volt AC
External Backup Battery Battery Fuse 5.0A @250 Volts AC, 5AG Charging Current Max. 200 mA Battery Load Current Max. 200 mA Operating Environment Temperature 0 (o C) - 40 (o C) Humidity 0 - 80% (non-condensing) KSU 307 mm(W) x 294 mm(H) x126.6 mm(D) Expansion KSU 307 mm(W) x 294 mm(H) x126.6 mm(D) Weight KSU		DC Output Voltage	+5, -5, +27, +30 Volt DC
Charging Current Max. 200 mA Battery Load Current Max. 200 mA Temperature 0 (o C) - 40 (o C) Humidity 0 - 80% (non-condensing) KSU 307 mm(W) x 294 mm(H) x126.6 mm(D) Expansion KSU 307 mm(W) x 294 mm(H) x126.6 mm(D) KSU 2.03 Kg		Input Voltage	+24 Volt DC (+12 VDC x 2 each KSU)
Battery Load Current Max. 200 mA Operating Environment Temperature 0 (o C) - 40 (o C) Humidity 0 - 80% (non-condensing) KSU 307 mm(W) x 294 mm(H) x126.6 mm(D) Expansion KSU 307 mm(W) x 294 mm(H) x126.6 mm(D) Weight KSU	External Backup Battery	Battery Fuse	5.0A @250 Volts AC, 5AG
Operating Environment Temperature Humidity 0 (o C) - 40 (o C) Dimension KSU 307 mm(W) x 294 mm(H) x126.6 mm(D) Expansion KSU 307 mm(W) x 294 mm(H) x126.6 mm(D) KSU 2.03 Kg		Charging Current	Max. 200 mA
Operating Environment Humidity 0 - 80% (non-condensing) Dimension KSU 307 mm(W) x 294 mm(H) x126.6 mm(D) Expansion KSU 307 mm(W) x 294 mm(H) x126.6 mm(D) Weight KSU 2.03 Kg		Battery Load Current	Max. 200 mA
Humidity 0 - 80% (non-condensing) KSU 307 mm(W) x 294 mm(H) x126.6 mm(D) Expansion KSU 307 mm(W) x 294 mm(H) x126.6 mm(D) KSU 2.03 Kg Weight	Operating Environment	Temperature	0 (o C) - 40 (o C)
Dimension Expansion KSU 307 mm(W) x 294 mm(H) x126.6 mm(D)	Operating Environment	Humidity	0 - 80% (non-condensing)
Expansion KSU 307 mm(W) x 294 mm(H) x126.6 mm(D) KSU 2.03 Kg	Dimension	KSU	307 mm(W) x 294 mm(H) x126.6 mm(D)
Weight	DIIIIGHSIOH	Expansion KSU	307 mm(W) x 294 mm(H) x126.6 mm(D)
	Weight	KSU	2.03 Kg
Expansion NO 1.35 Ng	vveigilt	Expansion KSU	1.99 Kg

^{**} HYB(8) + DECT(48) + SLIB(16) + IP PHONE(32) = 104

^{***} DSIB(12) + DECT(48) + SLIB(16) + IP PHONE(32) = 108